

Riverside County Workforce Development DATA DASHBOARD

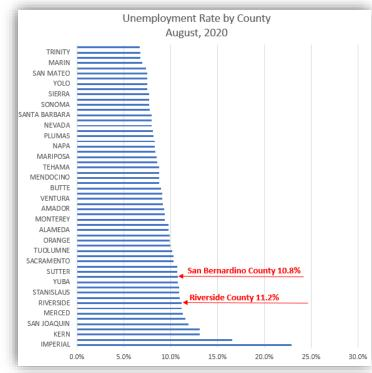
As of September 25, 2020



16.4%

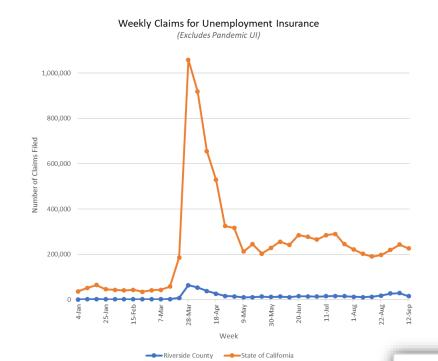
14.9%

13.7%





Note: Weekly call and email inquiries above represent unsolicited/unscheduled incoming inquiries from members of the public and businesses to Workforce Development staff.



- Unemployment Insurance Claims Details for Riverside County
- Number of claims for week ending September 12: 15,458 *
- Cumulative number of claims from March 1 - week ending September 12: 508,778*

*Excludes Pandemic UI claims

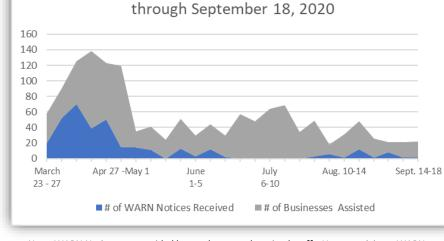
RivcoWorkforce.com WorkforceHelp@Rivco.org



Unemployment Rate

15.5%

16.0%



Note: WARN Notices are provided by employers undergoing layoffs. Upon receiving a WARN letter, Workforce Development offers informational presentations to affected businesses.